# SAP Analytics Cloud Platform Services – MultiLingual Support Karthik Kanniyappan Product Manager – SAP Analytics Cloud SAP Labs India




## Agenda


- Introduction to SAP Analytics Cloud Multi-Lingual Support
- Recent Innovations
- Demo



#### **Platform Services**







#### **Commenting / Collaboration**

- SAP Analytics Cloud commenting services
  - Data point comments on table
  - Visualization widgets comments
  - Discussions panel

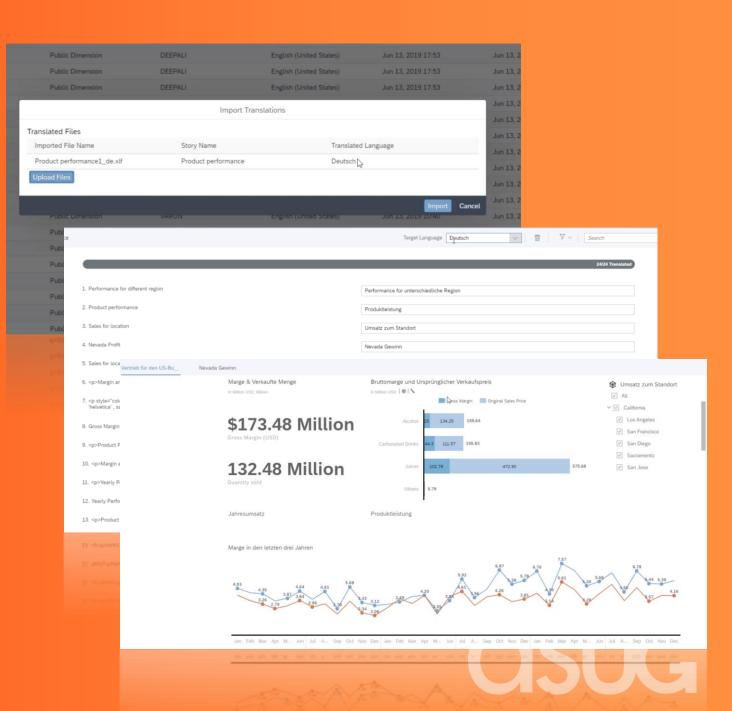
#### **Schedule Publications**

- Schedule SAP Analytics Cloud stories different destinations like emails
- Personalized story publications

#### **Multi-lingual Support**

SAP Analytics Cloud multi-lingual support

- Translate SAP Analytics Cloud Story Text
- Translate Data Live connected data sources like HANA Live and BW Live
- Multi Currency Support
- Translation dashboard for import/export of user inputted text
- Translate Analytical Application



## **Configurations for enabling translations – Tenant Level**

#### Tenant / User Permissions

- Enable translations under system administration
- Assign users with Translations roles available under standard roles

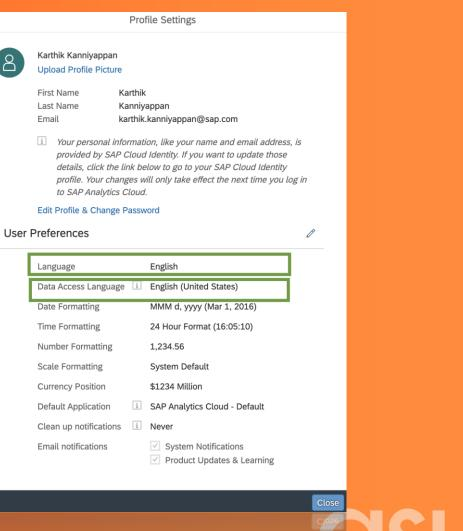
System Configuration Datasource Cor	nfiguration	Security	R Configuration					
Name			Value					
Allow translation of user content			ON O					
E 8 Security / Roles / Translator								
Task Select Model ✓ Analytic Privilege Translator							∎× ⊂ ≡ ‡	3 Tea
□ Name 注 苩								
Translation		V		<b>v</b>				
			Assign	n Role To User			_	
	Available	Members		۹ ۷	Selected User			
	- 8	ToBeDeleted_Sie	emensTest		TEAM:Admi		_	
	✓ 8	Admin		_	TEAM:BI_C	ontent_Creator	_	
		Modeler					_	
		Planner_Reporte	27				_	
	- B	Viewer						
	Ø	BI_Admin					_	
		BI_Content_Crea	ator		Clear Selectio	10		
			1/2 ↓ ↓		Glear Selectio			
							OK Cancel	
							OK Cancel	

# **Configurations for enabling translations User-level privilege**

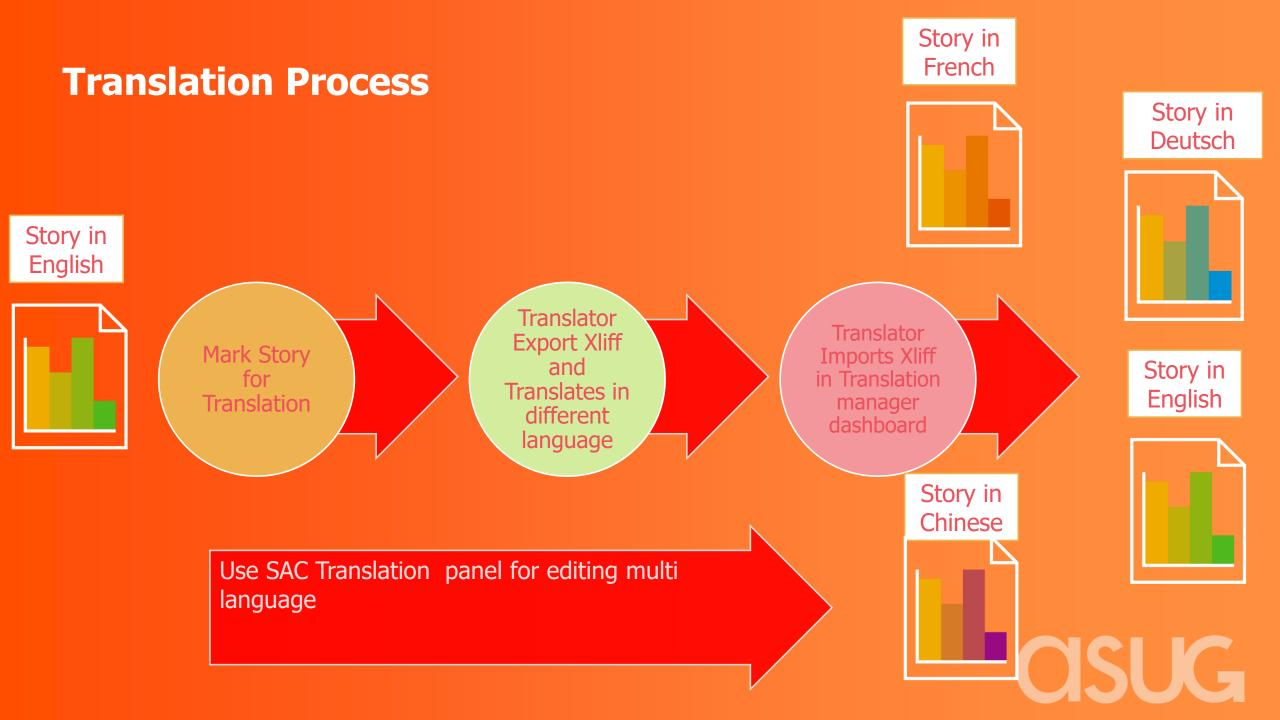
#### User Profile settings

Users can set under their profile for the two settings based on their need:

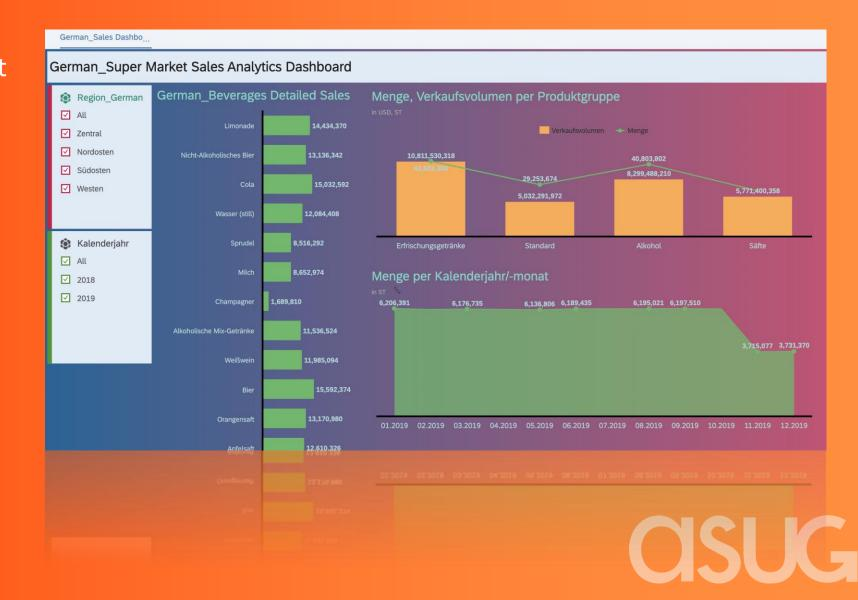
- Language : This param would help set the SAP Analytics cloud product language setting. This would also include any text generated.
- Data Access Language : This param would help in translating the Story content which includes User inputted text as well as live data connections.



System Notifications Product Updates & Learning



✓ Translation of Story content



#### ✓ Translations dashboard

=	Browse / T	ranslation					Q	ç K <mark>o</mark> Çə
Trans	lation				C / 🗑	€ ~ ® ~	$\nabla$ $\sim$ Search	
🗌 Na	ame	Description	Туре	Creator	Source Language	Requested On	Changed On	Status
☑ 煎	ASUG_PM_Sales_Data	Multi-Lingual Support Demo	Story	Karthik Kanniyappan	English (United States)	Feb 26, 2020 12:30	Feb 26, 2020 12:32	Translated
□ 竦	ASUG_PM_Sales_Data	Multi-Lingual Support Demo	Story	KANNIYAPPAN	English (United States)	Feb 26, 2020 12:22	Feb 26, 2020 12:22	Partially Translated
□ 竦	sample story_KK	-	Story	Karthik Kanniyappan	English (United States)	Feb 26, 2020 12:15	Feb 26, 2020 12:16	Translated
_	PM_Sales_Data_Super	Multi-Lingual Support Demo	Story	Karthik Kanniyappan	English (United States)	Feb 26, 2020 11:37	Feb 26, 2020 12:10	Translated
□ 竦	PM_Sales_Data_Super	Multi-Lingual Support Demo	Story	Karthik Kanniyappan	English (United States)	Feb 26, 2020 11:37	Feb 26, 2020 11:37	Not Translated
_	PM_Sales_Data_Super	Multi-Lingual Support Demo	Story	Karthik Kanniyappan	English (United States)	Feb 25, 2020 14:14	Feb 25, 2020 14:14	Not Translated



 Translation of Model meta data for acquired data - Dimensions

	Model Prefer	ences
General Settings translation_model	Language Default Language: English (I	Inited States)
Language English (United States)		
Access and Privacy Data Security	Multi-Language Support Model Translation:	
G Fiscal Time	The Translation Process has been trigger visualization.     Delete Model Translation	ered for this model. This can take some time to be visible in data
A Planning & Time Ra On	Language Translation (1/49)	
<ul> <li>Currency</li> <li>USD</li> </ul>	Language Package	Translation Status
Data and Performance	German	✓ Translation complete
Data Performance	Afrikaans	Not translated
	Arabic	Not translated
	Bulgarian	Not translated
	Catalan	Not translated
	Croatian	Not translated
		OK Cancel
		Not investigated

**CISUG** 

### **Currency Conversion**

#### Multi currency support for geographic wide engagement

Type

Currency Conversion

Properties Currency EUR Category Dynamic Rate Version Dynamic

					VERSION	Forecast
					CATEGORY	Forecast
					PRODUCT	> Product Group
			ACCOUNT	REGION	CROSS CALCULATIO	
			✓ Finance	> United States	Default Currency (USD)	-4,401,300,641.14
aphic					Currency	-5,829,891,352.01
ipine					EUR (EUR)	-4,113,337,781.54
			✓ Operating Income	> United States	Default Currency (USD)	4,401.30 Million \$
					Currency	
				_	EUR (EUR)	4,113.34 Million €
			> Gross Profit	✓ United States	Default Currency (USD)	4,401.30 Million \$
					Currency	
				_	EUR (EUR)	4,113.34 Million €
Calculation Editor			> East US	Default Currency (USD)	2,567.73 Million \$	
					Currency	2,567.73 Million \$
~	Name			_	EUR (EUR)	2,399.75 Million €
				> West US	Default Currency (USD)	1,124.04 Million \$
					Currency	1,124.04 Million \$
~	<ul><li>Date</li><li>Booking Date</li></ul>			_	EUR (EUR)	1,050.50 Million €
		Me -		✓ Overseas	Default Currency (USD)	709.54 Million \$
$\sim$	O Booking Date - 1	Year			Currency	
	O Booking Date + 1	Year			> EUR (EUR)	663.09 Million €
	O Fixed Date					663.09 Million €
			OK Cancel			
			OK Cancel			

 Import Export of Translated Story / Analytics application content

Basic Translation				
Translated Language	Changed On	Status		
Deutsch	03/10/2019 8:59 AM	✓ Available	$\otimes$	
Français (France)	03/10/2019 8:59 AM	Available	$\otimes$	
Afrikaans	03/10/2019 8:59 AM	✓ Available	$\otimes$	
			D	



✓ Translation of Analytics Hub

E Analytics Hub	
Home All Assets My Favorites Content Management	
Picked for you	
i No Picked for you assets to display	
Most viewed	
Q1 Report Updated today Report for Q1 sales	
Español (España) Deutsch	
Deutsch Ø 0 5 2 0 5 Å	CISI

## **Summary of Recent innovations**

- Translation of Story content
- Translations dashboard
- Import/export of story b/w tenants
- Translations of Analytical Application
- Translation panel for easy editing in multi language
- Translation of Model meta data
- Translation of Analytics Hub

#### German Sales Dashbo

🔅 Kalenderjahr

🗹 All

2018

2019

#### German\_Super Market Sales Analytics Dashboard German\_Beverages Detailed Sales Menge, Verkaufsvolumen per Produktgruppe Region\_German 🗹 All Verkaufsvolumen 🛛 ----- Menge Zentral Nordosten 13,136,342 Südosten 15.032.592 ✓ Westen

12,084,408

(8) Demo 2

8,652,974 Menge per Kalenderjahr/-monat Parcourir / Fichiers 1. MultiLingual Demo 2. Demo 2 3. Total Products sold in different categories

4. Revenue across multiple regions

5. Page 1

6. Total Products sold in different categories

7. Revenue across multiple regions

Langue cible <b>Français (France)</b> ~
Démonstration multilingue
Démo 2
Produits totaux vendus dans différentes catégories
Chiffre d'affaires sur plusieurs régions
Chiffre 1
Produits totaux vendus dans différentes catégories
French Revenue  regions in french
*Prenci Revenuedinosp, regions in rench

8,299,488,210







For questions after this session, contact Karthik.Kanniyappan@sap.com



# Thank you.

Stay connected. Share your SAP experiences anytime, anywhere. Join the ASUG conversation on social media: **@ASUG365 #ASUG** 



